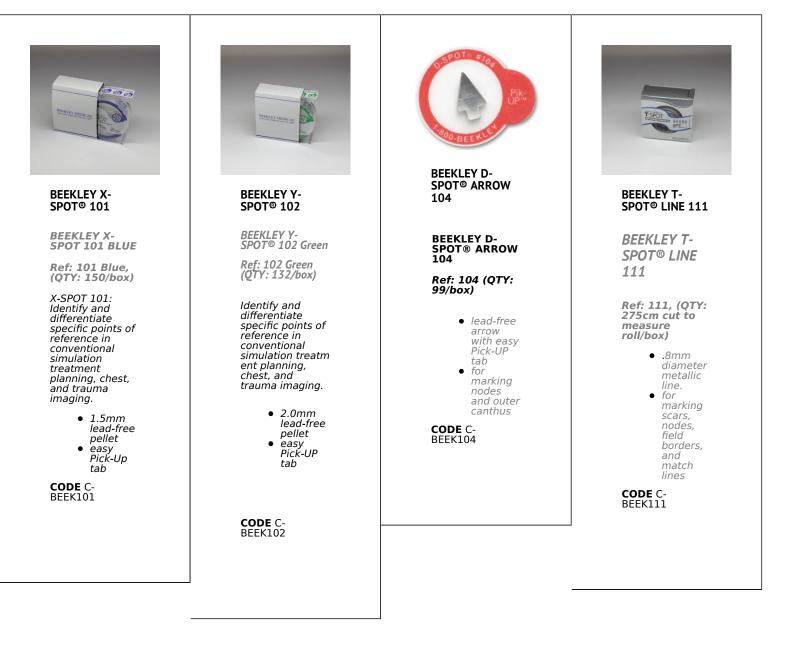
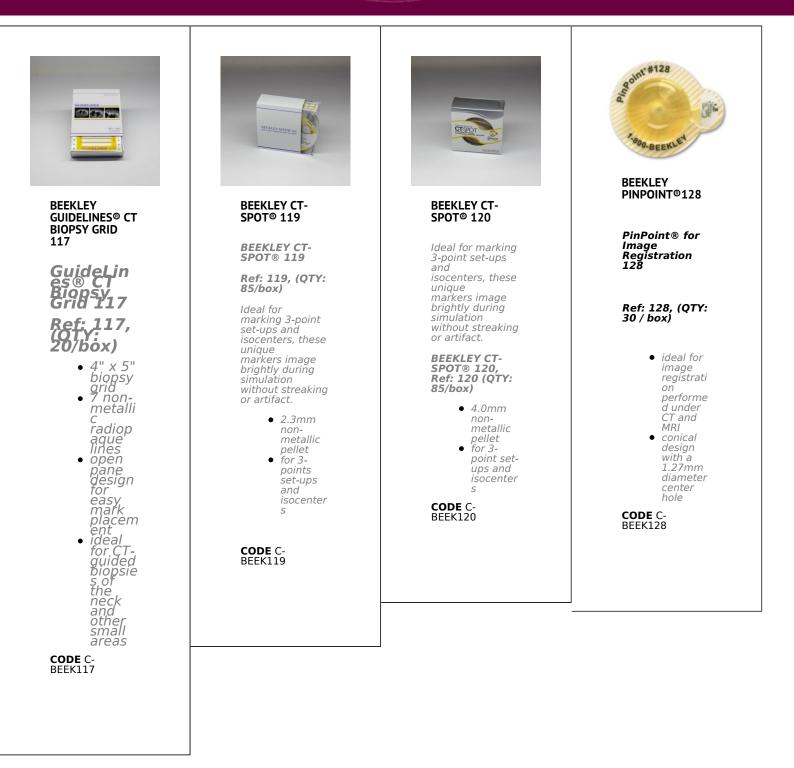


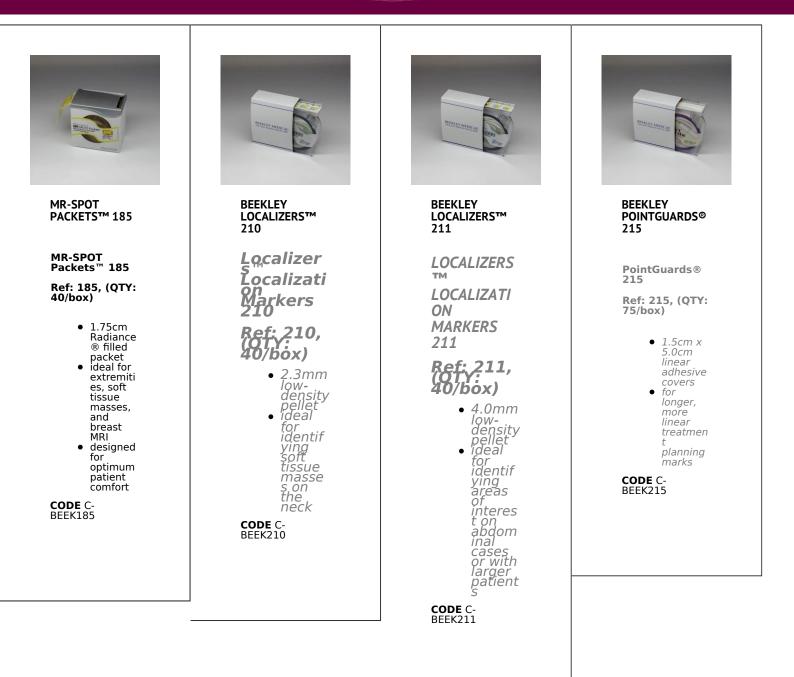
## MARKERS















BEEKLEY GUIDELINES® CT **BIOPSY GRID** 217

GuideLin es® CT Biopsy Grid 217

Kef: 217 (OTY: 15/

- 7" x 7.5" biopsy grid 12 •
- nonmetalli c radiop aque lines • open
- open pane design for easy mark placem ent
  ideal for CT-guided biopsie s of abdom en, and en and other large areas

CODE C-BEEK217



BEEKLEY ACCUGRID®300 4.65"

AccuGrid® Specimen Localizing Grid System 300

Ref: 300, (QTY: 12 / box)

- 4.65" radioluce nt grid inside a sealable surgical bag
   for the
- safe imaging, transport, and processin g of surgical breast specimen S

CODE C-BEEK300 AccuGrid ... 6

> BEEKLEY ACCUGRID®302 5.65"

AccuGrid® Specimen Localizing Grid System 302

Ref: 302, (QTY: 10 / box)

• 5.65" radioluce nt grid inside a sealable surgical bag
 for the safe imaging, transport, and

processin g of surgical breast specimen S

• expande d grid size for use with larger specimen S

CODE C-BEEK302



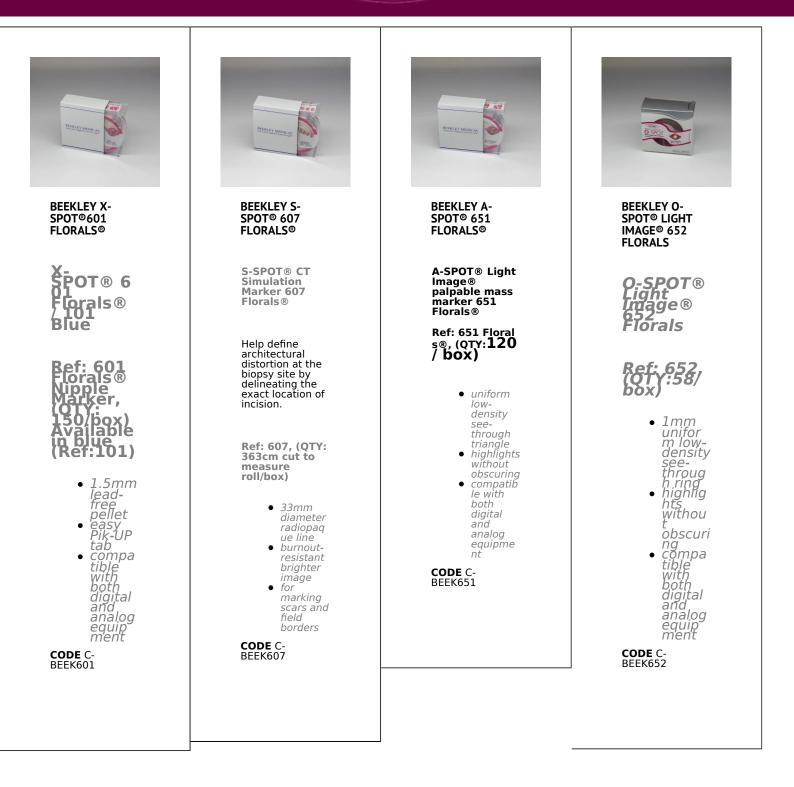
disposabl • e, clear covers for protectin g and stabilizin g the needle localizati on wire

CODE C-BEEK309













**BEEKLEY S-SPOT® 677 FLORALS®** 

S-SPOT® Light Image® Soft 'n Stretchy® 677 Florals®

Ref: 677 Florals®, (QTY: 280cm cut to measure roll / box)

> • 1mm diamet er unifor m low,density see-throug h line pinch-free •

materi al compa tible with both digital añd analog equip ment

CODE C-BEEK677

•



## **BEEKLEY V-**SPOT®703 **FLORALS®**

V-SPOT® Designed for Digital®

Ref: 703 Florals®, (QTY: 130/box)

> • 2.3mm non-metalli c pellet easy Pik-UP tab •

 design ed for use with the most sensiti ve digital equip ment

CODE C-BFFK703



BEEKLEY TOMOSPOT® 781

**TOMOSPOT®** FOR MARKING NIPPLES 781

Distinctly identify and permanently document ni pples, moles, scars, palpable masses, and areas of pain or concern on mammograp on mammograp hy images with BeekleySPOT ® skin markers for markers for

markers for mammograp hy. The result is clear communicati on between patient, technologist and radiologist regarding areas of interest and more precise more precise interpretatio n of the mämmograp hy.

Ref: 781, (OTY: 92/box)



 design ed for use wit h 3D breast tomosy equip ment



## **BEEKLEY NEW TOMOSPOT®** 782

**TOMOSPOT**® FOR MARKING **MOLES 782** 

Provide certainty that that densities on mammograp hic images highlighted by the O-shaped marker are moles and not areas of concern. concern.

Ref: 782, (OTY: 54/box)

- 1mm Inini low-density see-throug h ring
   pinch-free matori
- materi
- al design ed for use with 3D breast tomosy nthesis equip equip ment

CODE C-BEEK782





**BEEKLEY NEW TOMOSPOT®** 783

**TOMOSPOT®** FOR MARKING **SCARS** 783

Distinctly identify and permanently document ni pples, moles, scars, palpable masses, and areas of pain or concern ón mammograp hy images with BeekleySPOT ® skin markers for mammograp hy. The result is clear communicati on between patient, technologist and radiologist and radiologist regarding areas of interest and more precise interpretatio n of the mampagrap mammograp hy.

Ref: 783, (OTY: 273cm cut measure roll/box)

- 1mm diamet er low-density see-throug h line pinch-free materi
- a, ai design ed for use with

ЗD



BEEKLEY NEW **TOMOSPOT®** 784

**TOMOSPOT®** FOR MARKING PALPABLE MASSES 784

Distinctly identify and permanently document ni pples, moles, scars, palpable masses, and areas of pain or concern on ŏ'n mammograp hy images with BeekleySPOT ® skin markers for mammograp hy. The result is clear communicati on between patient, technologist and radiologist ang radiologist regarding areas of interest and more precise interpretatio n of the mämmograp hy.

Ref: 784, (OTY: 116/box)

- lowdensity see-throug triangl e
- pinch-free . materi a,
- design ed for use with



**BEEKLEY NEW** TOMOSPOT® 785

**TomoSPOT**® for marking non-palpable areas of concern / pain marker 785

Distinctly identify and permanently document ni pples, moles, scars, palpable masses, and areas of pain or concern on mammograp on mammograp hy images with BeekleySPOT ® skin markers for mammograp hy. The result is clear communicati clear communicati on between patient, technologist and, radiologist regarding areas of interest and more precise more precise interpretatio n of the mämmograp hy.

Ref: 785, (OTY: 58/box)

 lowdensity see-throug square pinch-free • materi al
 design ed for use with 3D breast

tomos



**BEEKLEY N-**SPOT® 790 **FLORALS®** 

N-SPOT® Designed for Digital® Soft n Stretchy

Bef:790 Florals®, (OTY: 94/box)

- 2.3mm
- non-metalli c pellet pinch-free materi materi al with adhesi ve-free center
- design ed for use with the most sensiti ve digital equip ment

CODE C-BEEK790



